Praggiira

# Sealed Piston Series 9048

#### **Features**

- High reliability
- ► Extremely long life
- Oil & dust tight
- Easy setpoint adjustment
- High proof pressure
- Rugged design

#### **Applications**

- Machine tools
- Hydraulic presses
- Compactors
- Hydraulic power units
- Compressors



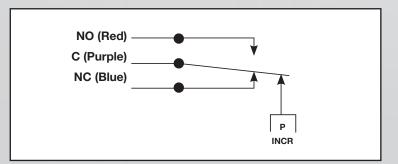
### **General Specifications\***

Electrical Characteristics:	All models incorporate Underwriters Laboratories, Inc. and CSA Listed single pole double throw snap-action switching elements				
Accuracy:	± 2% of the adjustable range				
Switch: Type: Rating:	Single pole double throw (SPDT) snap action; single circuit				
naung.	10 Amps @ 125, 250, or 480 VAC; 0.03 Amps @ 250 VDC (Class B limit switch)				
Wetted Parts: Process Fitting:	416 series stainless steel				
O-ring:	Buna N				
Piston:	440 stainless steel				
Enclosure:	Anodized aluminum				
Electrical Connection:	Through 1/2" NPS conduit connection to screw terminals				
Enclosure Ratings:	NEMA 13				
Pressure Connection:	1/4"-18 NPT Female				
Approvals: UL/CSA (Optional):	UL File E42816 Class 3231 02, File No. 022355-0-000 CSA File No. 022355-0-000				

 $<sup>^{\</sup>star}$  See product configurator for additional options.

Temperature Range:	
Operating:	-40° to +165°F (-40° to +74°C)
Storage:	-40° to +200 °F (-40° to +93°C)
Adjustment Instructions:	Loosen setscrew with a #10 allen wrench. With screwdriver, turn adjustment screw clockwise to increase and counterclockwise to decrease the actuation point. Tighten setscrew after desired setting is reached.
Options:	-UL/CSA approval (maximum allowable voltage 300 VAC) -Factory Pre-set -Cleaned for oxygen service -CSA Approval
Shipping Weight:	9048 Series: 2.5 lbs. approximate

## **Wiring Diagram**



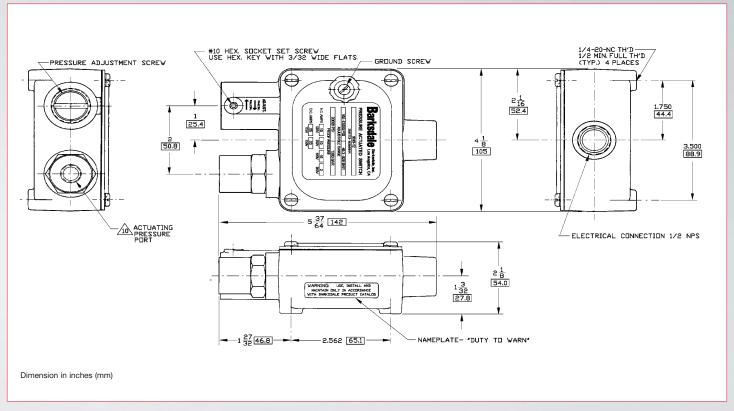


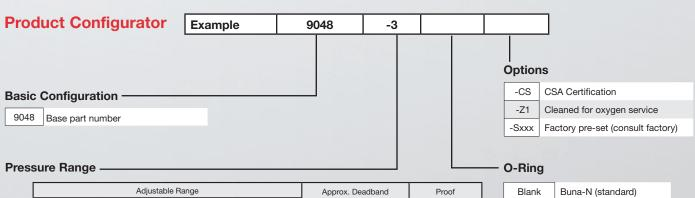


# **Sealed Piston**

Series 9048

#### **Technical Drawing**





	Adjustable Range				Approx. Deadband	Proof
	Decreasing - psi (bar)		Increasing - psi (bar)		(Actuation Value)	Pressure
	Min	Max	Min	Max	psi (bar)	psi (bar)
-1	35 (2.4)	235 (16.0)	40 (2.7)	250 (17.2)	5 - 30 (.3 - 2.1)	4500 (310)
-2	50 (3.4)	460 (31.2)	60 (4.1)	500 (34.5)	10 - 50 (.7 - 3.4)	6000 (414)
-3	100 (6.8)	1425 (96.9)	115 (7.8)	1500 (103)	15 - 110 (1.0 - 7.6)	7500 (517)
-4	200 (13.6)	2825 (192)	240 (16.3)	3000 (207)	40 - 250 (2.7 - 17.2)	10000 (690)
-5	350 (23.8)	4650 (316)	395 (26.9)	5000 (345)	45 - 350 (3.1 - 23.8)	10000 (690)
-6	700 (47.6)	9450 (643)	815 (55.4)	10000 (690)	115 - 550 (7.8 - 37.4)	15000 (1035)
-12	700 (47.6)	11250 (765)	815 (55.4)	12000 (828)	115 - 750 (7.8 - 51.0)	20000 (1380)